

Shop Online Anytime

Freemans Reach Public School uniforms are available from the School Locker website. Choose to have your order home delivered or collect your purchase from Hawkesbury High School.

Scan the SHOP ONLINE QR CODE to view your school uniform online at **theschoollocker.com.au/schools/freemans-reach-public-school**

The website also stocks a great range of other items for school including stationery, technology, footwear, musical instruments and sports equipment. Online payment options include Visa, Mastercard, PayPal, ZipPay and LatitudePay.

Contact Details

Hawkesbury High School Uniform Container 1 Hibberts Lane, Freemans Reach

Open Tuesdays and Thursdays $8\colon\!15\text{am}-10\colon\!15\text{am}$ during term time.

Contact: Irene Grech

Email: hawkesburyhs@theschoollocker.com.au

Phone: 0407 248 971

Student Advantage Membership

Be sure to set up your free Student Advantage Membership. Login each time you shop online to access special pricing and ensure your school earns revenue from all your purchases.

theschoollocker.com.au/customer/account

Size Guarantee

A uniform size guide has been included on the website to help you with your size selection. A size set is also available to try on at the school office.

We understand that children are constantly growing. If any of the uniform items you purchase do not fit properly, we will gladly exchange them for identical items in the correct size.

Exchanges can be made up to 60 days after purchase. Items must be returned in the original packaging, be unworn except for trying on, unwashed, unaltered, and with tags and labels intact. Exchanges are subject to stock availability and proof of purchase is required.

Please email **hawkesburyhs@theschoollocker.com.au** if you need to arrange an exchange.

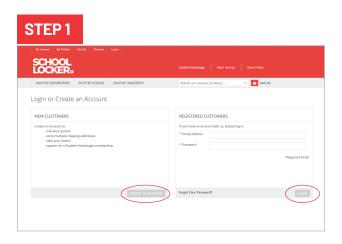




GET THE STUDENT ADVANTAGE

Follow these simple steps to access the School Locker's Student Advantage Program. To learn more scan the QR code below and watch our explainer video.

THESCHOOLLOCKER.COM.AU/CUSTOMER/ACCOUNT

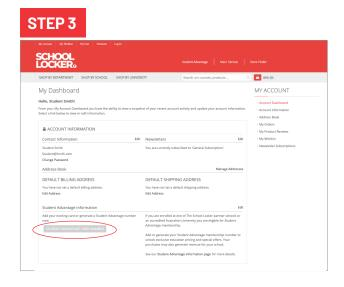


Are you a new customer?

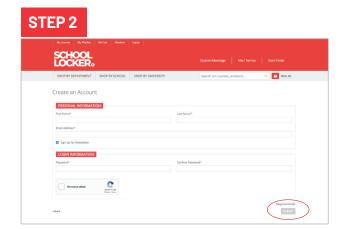
Click CREATE AN ACCOUNT and go to Step 2.

Do you have an account but need to set up your Student Advantage Membership?

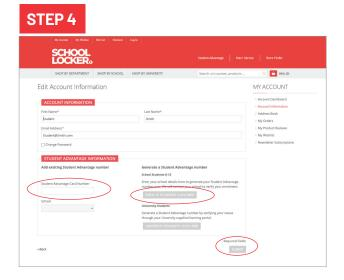
Login to your account using the REGISTERED CUSTOMERS form. Refer to Step 3 instructions.



Click on the STUDENT ADVANTAGE CARD NUMBER button. You will be re-directed to the EDIT ACCOUNT INFORMATION page.



Complete the CREATE AN ACCOUNT form.
You will be re-directed to the MY DASHBOARD page.



If you DON'T have a Student Advantage Number, click on the FOR K-12 STUDENTS CLICK HERE button. A pop-up window will appear. Complete your details including parent/guardian name, email address, student name, school and year level. Click SUBMIT. This will immediately assign your Student Advantage number to your account. Click SAVE and you will see Student Advantage pricing each time you login.



